# MODEL 334 MODEL 364

# Delayed One-Shot Timer

- Most Common Voltage & Timing Ranges
- 5-Year Unconditional Warranty





#### **DESCRIPTION**

The Model 334 and 364 Delayed One-Shot Timers are functionally interchangeable. The Model 334 is a DPDT potentiometer (knob-adjust) timer while the Model 364 is a DPDT, high-accuracy digital input timer. Solid-state timing circuits in each model drive an internal electromechanical relay.

Upon application of power, the unit will start the OFF delay. After the OFF delay times out, the relay will energize for the ON time. When the ON time expires, the relay will de-energize and all timing will stop. Power must be removed and reapplied to begin timing again.

An "SG" version of this model is available using silver with gold flash contacts.

Models 334 and 364 are UL Recognized and CSA Certified.

#### **SPECIFICATIONS**

MODEL	<b>334</b> (knob adj.)	<b>364</b> (digital)			
Voltage	L = 10-28V AC/DC H = 40-260V AC/DC				
Timing range	<b>10SEC:</b> 1 - 10 Sec. <b>60SEC:</b> 1 - 60 Sec. <b>180SEC:</b> 1 - 180 Sec. <b>300SEC:</b> 1 - 300 Sec.	0.1SEC: 0.1 - 102.3 Sec.         1SEC: 1 - 1023 Sec.         1MIN: 1 - 1023 Min.         1HR: 1 - 1023 Hr.			
Accuracy	± 5%	± 2%			
Repeatability	± 2%	± 0.1%			
Recycle time	100ms				
Operating temp	-20°F to 140°F				
Contact rating	DPDT, 240VAC @ 10A resistive				
Transient protection	775V, 80 Joules				
Humidity tolerance	0 - 97% w/o condensation				
Enclosure material	NORYL Plastic				
Mounting	8-pin socket (not included)**				
Weight	5 oz.				
Agency approval	UL Recognized and CSA Certified				
Additional Options	/C = Custom (Voltage and/or Timing) /SG = Silver with Gold Flash Contacts				
** order 0 min appliet number E1V10					

\*\* order 8-pin socket number 51X120

#### **UL SPECIFICATIONS\***

Models	334 and 364			
Input				
Voltage (VAC)	10-28V AC/DC OR 40-260V AC/DC			
Power	3 Watts Max			
Output	240V AC, 10A, Resistive 120V AC, 4A, General Use 240V AC, 2A, General Use C300, Pilot Duty			

\* Pilot Duty:

120V: Make 15A, Break 1.5A 240V: Make 7.5A, Break 0.75A Ordering Examples (Model-Voltage-Timing Range [/Options]): 364-H-0.1SEC = Model 364 with a 40-260V AC/DC voltage range and a timing range of 0.1-102.3 seconds.

**334-L-180ŠEC** /**ŠG** = Model 334 with a 10-28V AC/DC voltage range, a timing range of 1-180 seconds, and optional silver with gold flash contacts.

Contact Time Mark to order a custom programmed unit

Telephone: Main - (918) 438-1220 Sales - (800) 862-2875

Fax: (918) 437-7584

E-mail: sales@time-mark.com http://www.time-mark.com



11440 East Pine Street Tulsa, Oklahoma 74116

02/2020 © 2020 TIME MARK CORPORATION



# MODEL 334 / 364 Delayed One-Shot Timers

READ ALL INSTRUCTIONS BEFORE INSTALLING, OPERATING OR SERVICING THIS DEVICE. KEEP THIS DATA SHEET FOR FUTURE REFERENCE.

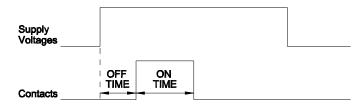
#### GENERAL SAFETY

POTENTIALLY HAZARDOUS VOLTAGES ARE PRESENT AT THE TERMINALS OF THE MODEL 334 OR 364. ALL ELECTRICAL POWER SHOULD BE REMOVED WHEN CONNECTING OR DISCONNECTING WIRING. THIS DEVICE SHOULD BE INSTALLED AND SERVICED BY QUALIFIED PERSONNEL.

### **Installation Instructions**

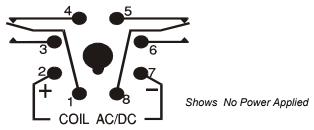
#### **OPERATION**

When the supply voltage is applied, the OFF cycle begins timing. Upon completion of the delay, the internal relay energizes and the ON cycle begins timing (ON and OFF cycles can be of equal or unequal durations). When the ON time expires, the relay will de-energize and all timing will stop. Power must be removed and reapplied to begin timing again.



#### **PIN DIAGRAM**

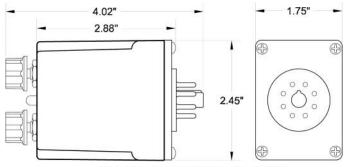
The Models 334 and 364 Delayed One-Shot Timers require a standard 8-pin socket for mounting, and use a standard pin configuration. Refer to the pin diagram below, or on the timer, for terminal connections.



An LED on top of the unit provides a quick visual indicator of the relay's status.

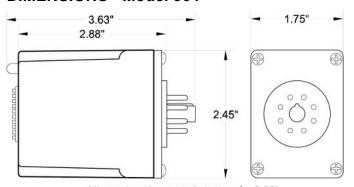
LED Indicator	Unit Status		
Green	Energized		
Red	De-energized		
Flashing (Green or Red)	Relay is Timing		

#### DIMENSIONS - Model 334



(dimensions have a tolerance of ± 0.06)

#### **DIMENSIONS - Model 364**



(dimensions have a tolerance of ± 0.06)

Telephone: Main -(918) 438-1220 Sales -(800) 862-2875 Fax: (918) 437-7584

F-mail: sales@time-mark.com Internet: http://www.time-mark.com



11440 East Pine Street Tulsa, Oklahoma 74116

Page 2 of 3 02/2020 © 2020 TIME MARK CORPORATION



# MODEL 334 / 364 Delayed One-Shot Timers

READ ALL INSTRUCTIONS BEFORE INSTALLING, OPERATING OR SERVICING THIS DEVICE. KEEP THIS DATA SHEET FOR FUTURE REFERENCE.

#### **GENERAL SAFETY**

POTENTIALLY HAZARDOUS VOLTAGES ARE PRESENT AT THE TERMINALS OF THE MODEL 334 OR 364. ALL ELECTRICAL POWER SHOULD BE REMOVED WHEN CONNECTING OR DISCONNECTING WIRING. THIS DEVICE SHOULD BE INSTALLED AND SERVICED BY QUALIFIED PERSONNEL.

## Installation Instructions

#### ADJUSTMENT PROCEDURE - Model 364

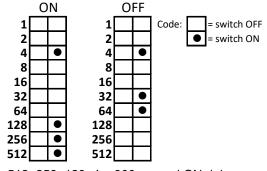
The procedure to determine the switch selections for the digital Model 364 Delayed One-Shot Timer requires some simple calculations, which can be completed easily after the basic steps are explained.

1. Convert the time required to minutes, seconds, or tenths of seconds, depending upon the timing range of the unit. For example:

7 hrs, 32 min = (7x60)+32 = 452 minutes 15 min,  $2 \sec s = (15x60)+2 = 902 \sec s$ 6.7 secs = (6.7\*10) = 67 tenths of a second

2. 2. To set a desired delay period on the timer, just add the values of the selected dip switches (beginning with the largest value first) to total the desired time.

e.g. #1: 100 seconds OFF; 900 seconds ON



512+256+128+4 = 900 second ON delay 64+32+4 = 100 second OFF delay

e.g. #2: 5 minutes OFF; 55 minutes ON

ON		OFF					
1		•	1		•	Code:	= switch OFF
2		•	2				= switch ON
4		•	4		•		
8			8				
16		•	16				
32		•	32				
64			64				
128			128				
256			256				
512			512				

32+16+4+2+1 = 55 minute ON delay 4+1 = 5 minute OFF delay

#### WARRANTY

This product is warranted to be free from defects in materials and workmanship, and is covered by our exclusive 5-year Unconditional Warranty. Should this device fail to operate for any reason, we will repair it for five years from the date of manufacture. For complete warranty details, see the Terms and Conditions of Sales page in the front section of the Time Mark catalog or contact Time Mark at 1-800-862 -2875.

Telephone: (918) 438-1220 Main -(800) 862-2875 Sales -Fax: (918) 437-7584

F-mail: sales@time-mark.com Internet: http://www.time-mark.com




11440 East Pine Street Tulsa, Oklahoma 74116

Page 3 of 3 02/2020 © 2020 TIME MARK CORPORATION



# Have Questions? Call us at (800) 862-2875 and talk to a real live person.



Telephone: Main - (918) 438-1220

Sales - (800) 862-2875

Fax: (918) 437-7584

E-mail: sales@time-mark.com Internet: http://www.time-mark.com



11440 East Pine Street Tulsa, Oklahoma 74116

